Structural engineering


- Residential and commercial building structures
- Feasibility studies for development sites
- Heavy industrial development
- Modular building design
- Access and maintenance gantries
- Temporary works design and specification
 RAAC surveys and remedial design
 Site and soils investigation

- Sulphate attack specialists
- Confined spaces assessments
- Blast design



- Cost estimating and cashflow forecasts

- Insurance valuations



Building surveying, CDM and project management

- NEC accredited project managers
- Building pathology
- Property repairs and specifications
- Contract administration / supervision to completion
- Structural / building surveys and reports
- Condition surveys and schedules of condition
- CDM services
- Contract advice and dispute resolution
- Party wall representation
- Dilapidation claims

Expert witness services




Growing on our regional

tradition

Poet's View, Whitby. Structural and civil engineering design to new residence.







www.masonclark.co.uk



Civil engineering

- Flood risk assessments, drainage strategy, bulk earthwork
 Adoptable and private detailed drainage design
 Adoptable and private road and external works designs
 SUDs designs and urban regeneration support

- Flood alleviation design
- Retaining wall and slope stability solutions

Bridge engineering

- Visual and intrusive inspections
- Assessment of existing structures

- Design of new highway and pedestrian structures
 Maintenance of moving bridges
- Maintenance of moving bridges Wharfs, jetties, and marine structures

3D scanning and modelling

- Utilising the latest Faro series scanners and software
 All forms of measured surveys and monitoring
 Output in CAD plans and detailed Revit models
 Non-intrusive inspections and data capture

- Asset managementBuilding Information Modelling (BIM)Traditional topographical surveys
- Archaeological recording

Conservation engineering



Millshaw Business Living

Global Avenue

Leeds LS118PR

0113 277 9542

www.masonclark.co.uk

Constructionline

Partnership House

Monks Cross Drive

CFA®
Centre for Assessment
ISO 9001

WKAS
MANAGEMENT
SYSTEMS

YO32 9GZ

YOR consult

01904 438005

MASON CLARK ASSOCIATES

Church House

01482 345797

44 Newland Park

Kingston upon Hull HU5 2DW


Your needs will be met through our innovation and best value service. Your expectations will be exceeded through our creative and practical solutions. You will benefit from the skills and experience of our expert team.

Mason Clark Associates was established in 1990 and has grown to become one of the leading multi-disciplinary practices in the Yorkshire and Humber region with coverage of the whole of the UK. Our clients range from $\,$ national companies, local authorities, and major contractors to developers and private individuals. Our success is based on delivering schemes we and our clients can be proud of, with significant repeat business.

You will receive a competitive professional service which is continually being reviewed with the contribution of our dedicated team members. You will benefit from a personal approach, with senior staff involved at all stages to ensure best practice, innovation, and economy. You, our client, are always put first.

Delivery of your objectives on time and within budget is of vital importance to us. This is achieved by tailoring our comprehensive services to suit your needs, with appropriate assignment of our highly qualified expert team based in our offices in Hull, Leeds, and York.

We develop the skills of all our technical teams through the relevant professional institutions. We are actively engaged with the Institution of Civil Engineers, Institution of Structural Engineers, and Royal Institution of Chartered Surveyors at both local and regional levels.





Civil Engineering

Structural Engineering

Bridge Engineering

Conservation Engineering

Building Surveying

Cost Consultancy

Project Management & CDM

